

## Double USB C+A Charger ZSI2UCA + ZS55C2UCAX + 980000Y0X + ZACZSCLA2

#### **Technical Documentation**

#### **FEATURES**

- Double USB (type A + C) port insert with fixing plate for flush back box (reference ZSI2UCA)
- Available cover colours (sold separately, with reference ZS55C2UCAX, where X = colour):
  - Anthracite RAL 9004 (X=A)
  - Silver RAL 9006 (X=S)
  - Matt White RAL 9016 (X=MW)
- Flush fitting with ZS55 series 1 to 4-gang frames (sold separately, with reference 980000Y0X, where Y = number of gangs, X = colour)
  - Anthracite RAL 9004 (X=5)
  - Silver RAL 9006 (X=6)
  - Matt White RAL 9016 (X=9)
- The use of fixing clamps is optional. This reference is sold separately (reference ZACZSCLA2)
- Dimensions 55.5 x 55.5 x 36.7 mm
- Low profile: it protrudes 9.5 mm from the wall
- Flush-mounted installation
- Conformity with the CE directives (CE-mark on the back side)

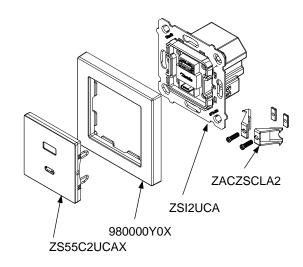


Figure 1. Double USB C+A Charger

GENERAL SPECIFICATIONS			
CONCEPT	DESCRIPTION	DESCRIPTION	
External power supply	Voltage	110-240 VAC 50/60 Hz	
	Maximum consumption	300 mA @ 110 VAC / 150 mA @ 240 VAC	
Output voltage	5 VDC SELV		
Total maximum output current	3.5 A @ 240 VAC / 3 A @	3.5 A @ 240 VAC / 3 A @ 110 VAC	
Total maximum output power	17.5 W	17.5 W	
Average active efficiency	87%	87%	
Efficiency at low load (10%)	85%	85%	
No-load power consumption	<0.05 W	<0.05 W	
Operation temperature	0 +55 °C	0 +55 °C	
Storage temperature	-20 +55 °C		
Operation humidity	5 95% RH		
Storage humidity	5 95% RH		
Degree of protection	IP20, clean environment	IP20, clean environment	
Installation	Independent device to be	Independent device to be installed in back boxes	
Weight	150 g	150 g	
Housing material	PC+ABS FR V0 halogen free		

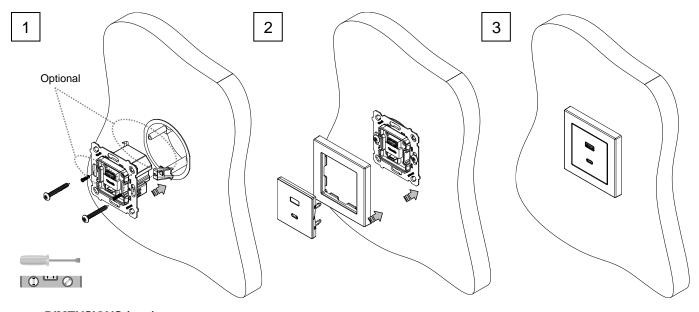
EXTERNAL POWER SUPPLY SPECIFICATIONS AND CONNECTIONS			
CONCEPT		DESCRIPTION	
Power supply protection fuse	Voltage	250 VAC	
	Current	2 A	
	Response type	F (Fast acting)	
Connection method		Screw terminal block (0.4 Nm max.)	
Cable cross-section		0.5-2.5 mm <sup>2</sup> (IEC) / 26-12 AWG (UL)	

USB OUTPUTS SPECIFICATIONS AND CONNECTIONS		
CONCEPT	DESCRIPTION	
Mechanism type	USB type A + C	
Number of outputs	2	
Fast charging	No	
Maximum USB cable length	3 m	

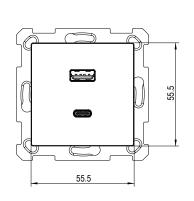
### INSTALLATION INSTRUCTIONS

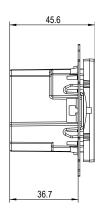
- 1. Connect the cables to the terminals and fix the metal plate into a square or round flush back box, either by using the fixing clamps (optional) or by using the screws from the back box. Check that the plate is correctly leveled.
- 2. Fix the frame and cover to the insert.
- 3. Check that the socket outlet is duly fixed.

To remove it, proceed the reverse way.

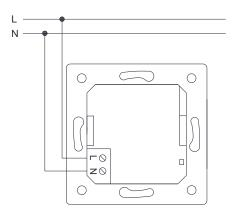


## **DIMENSIONS (mm)**





### **WIRING DIAGRAMS**





# SAFETY INSTRUCTIONS AND ADDITIONAL NOTES

- Installation should only be performed by qualified professionals according to the laws and regulations applicable in each country.
- The facility must be equipped with a device that ensures the omnipolar sectioning. Installation of a 10 A mini-circuit-breaker is recommended. To prevent accidents, it must remain open in case of manipulation of the device.
- This device contains a security short-circuit proof transformer.
- For indoor use only.
- Keep the device away from water (condensation over the device included) and do not cover it with clothes, paper or any other material while in use.
- X

• The WEEE logo means that this device contains electronic parts and it must be properly disposed of by following the instructions at https://www.zennio.com/en/legal/weee-regulation.